

**FACT SHEET** 

# All-Electric Construction: A Good Deal for Massachusetts

All-electric building codes lead to lower construction costs in Massachusetts by encouraging developers to bypass the cost and complexity of installing new gas lines. These homes have roughly the same utility bills as mixed-fuel homes, which use both gas and electricity. Those savings are projected to improve over time as gas prices rise.

## Building all-electric reduces upfront costs.

### All-electric, single-family homes cost \$40-50 less to construct in Massachusetts


than mixed-fuel homes, which use both gas and electricity. Adopting an all-electric building code will reduce construction costs while allowing these homes to emit less carbon over time as more renewables power our electric grid.



### "What about building electric-ready?"

While wiring new buildings to support electrical upgrades can reduce future costs of replacing gas equipment, it misses the opportunity to eliminate gas piping entirely. This approach ultimately costs more than building all-electric from the start.

Gas piping increases the cost to construct a typical single-family home in Massachusetts by \$3,100.



#### **BOSTON, MASSACHUSETTS**

Building all-electric homes saves money in the capital of Massachusetts



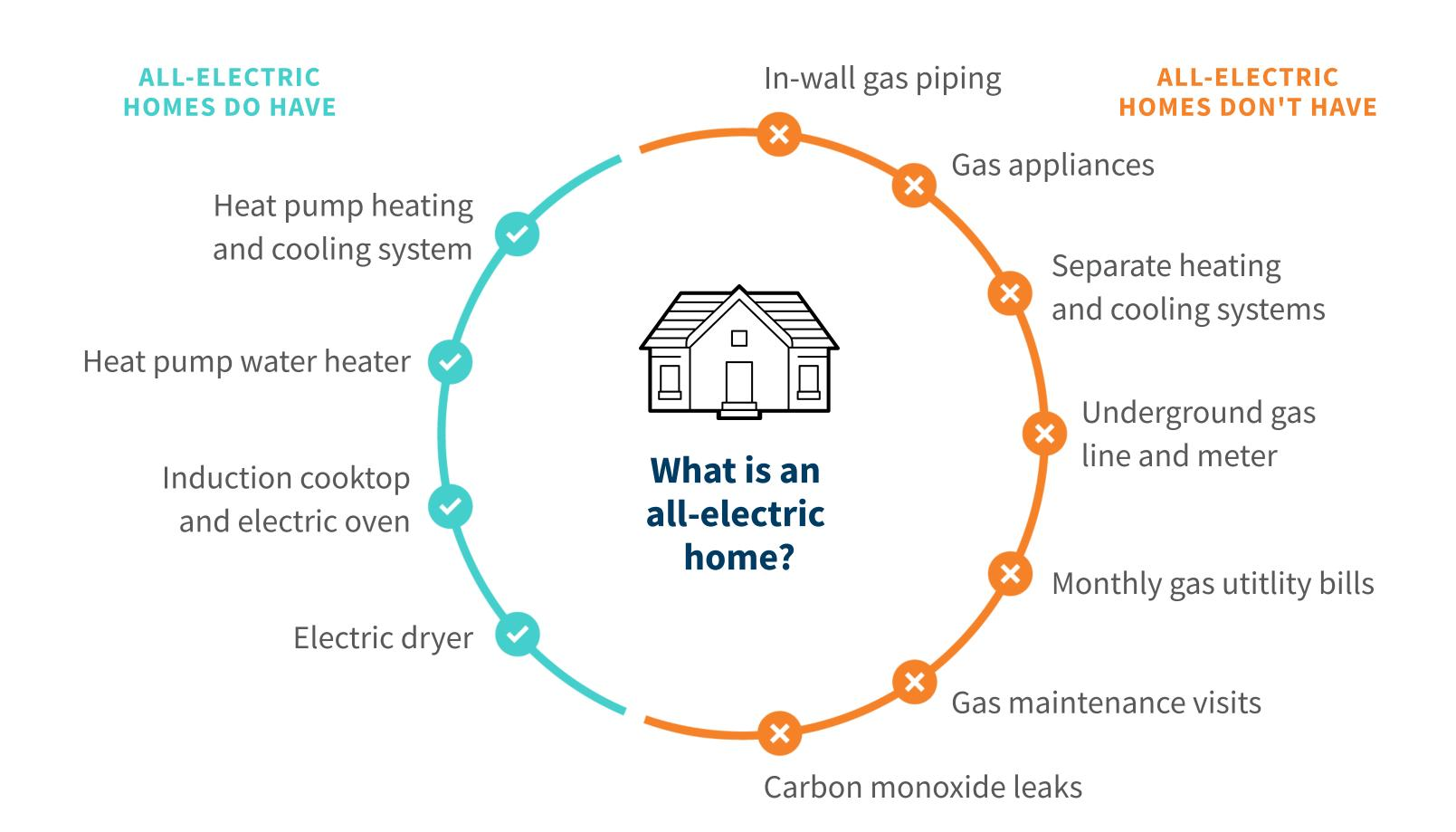
#### MASSACHUSETTS STATEWIDE

Savings are comparable in other parts of the state



# Simpler construction saves money.

All-electric homes cut out unnecessary materials and equipment. Constructing homes with gas requires a new underground extension from the gas main, a gas meter, and piping throughout the home to gas-powered appliances — an added cost of \$3,100 per home. These homes also typically have separate heating and air conditioning systems. All-electric homes operate without gas infrastructure and use a single efficient heat pump for heating and cooling.



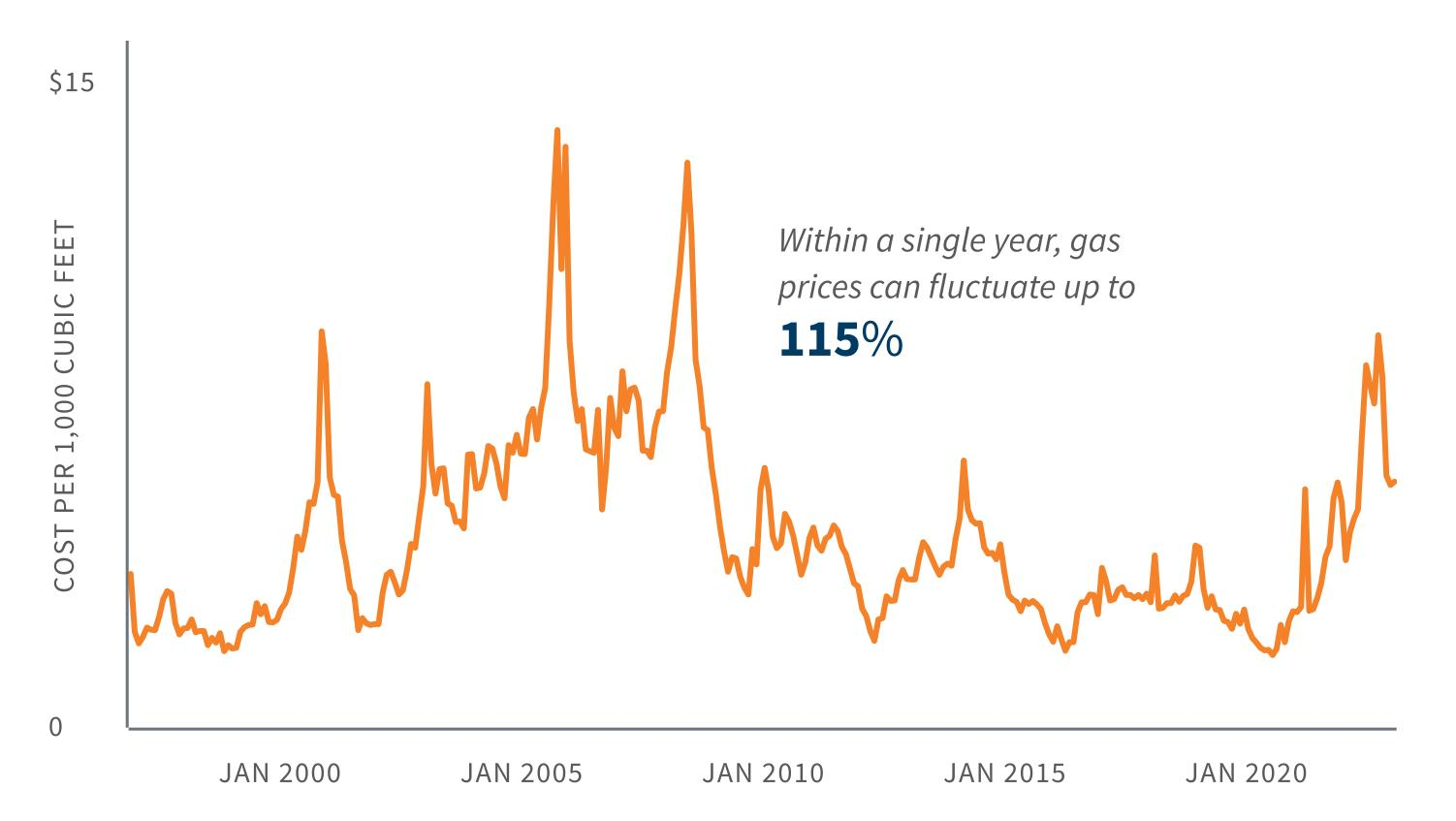
### New all-electric homes reduce utility bills.

A typical all-electric, single-family home constructed in Boston, Massachusetts will save \$180 per year on utility bills. That's 5% less than the annual utility bills for a Boston household living in a new home with gas.<sup>3</sup> These savings largely come from utilizing heat pumps, which are 2–4 times more efficient than comparable gas appliances, for space heating and water heating.

These savings are expected to increase over time as gas prices continue to rise and utilities reform electric rate structures.<sup>4</sup>

This analysis incorporates rates from the largest utility in the state, covering 28% of residents. Rates in other parts of the state are often even more favorable for allelectric homes.

### Volatile gas prices can unexpectedly strain budgets in mixed-fuel households.





A typical all-electric home in Massachusetts will save

\$180

on utilities each year.



By 2030, gas prices are expected to increase as much as

**130**%



All-electric new homes in Boston built with rooftop solar see

27% lower bills.

### Take action

Massachusetts policymakers can advance the economic benefits of all-electric homes in several ways:

Educate households and business owners about incentives available for all-electric new buildings, including federal tax credits offered through the Inflation Reduction Act.

- Support climate-aligned utility rate reform that promotes all-electric buildings, including shifting toward higher fixed costs or a tiered time-of-use structure.
- **Establish a timeline and phasing plan** for adopting all-electric codes.
- Phase out gas line extension allowances to prevent the cost of new gas lines from being subsidized by ratepayers.

### **Learn more**

The Economics of Electrifying Buildings: Residential New Construction, RMI, 2022, <a href="https://rb.gy/8jqtq">https://rb.gy/8jqtq</a>

Overextended: It's Time to Rethink
Subsidized Gas Line Extensions, RMI, 2021,
bit.ly/3DTdNBV

Federal Income Tax Credits and Incentives for Energy Efficiency, Energy Star, 2022, bit.ly/3QyLsZ6

#### NOTES

- 1. RMI analysis; methodology from prior analysis, updated using IECC 2018 building standards, current rates, RSMeans regional construction data; RMI, 2022, <u>rb.gy/8jqtq</u>
- 2. Base gas connection costs from RMI study, adjusted using RSMeans regional construction data; RMI, 2022, <u>rb.gy/8jqtq</u>
- 3. Updated RMI analysis; RMI, 2022, <u>rb.gy/8jqtq</u>
- 4. Energy Systems Integration Group, 2023, <u>bit.ly/451Ay2o</u>
- American Council for an Energy-Efficient Economy, 2023, bit.ly/3s5gT34
- 6. RMI analysis based on the National Renewable Energy Laboratory REOpt tool, 2023, <a href="mailto:bit.ly/3Yy9g1g">bit.ly/3Yy9g1g</a>
- 7. Henry Hub natural gas spot price, US Energy Information Administration, 2023, bit.ly/3KA5OgE